MOODY'S INVESTORS SERVICE

COMPANY PROFILE

Table of Contents:

COMPANY OVERVIEW	1
FINANCIAL HIGHLIGHTS	
(AS REPORTED)	2
BUSINESS ACTIVITIES	2
DISTRIBUTION CAPACITY AND MARKET	
SHARE	4
OWNERSHIP AND STRUCTURE	4
COMPANY MANAGEMENT	5
COMPANY HISTORY	8
PEER GROUP	8
RELATED WEBSITES AND INFORMATION	
SOURCES	8
MOODY'S RELATED RESEARCH	8

Analyst Contacts:

LIMASSOL	+357.25.586.586
Alexios Philippides Analyst alexios.philippides@moody	+357.25.693.031 s.com
Chrystalla Xenophontos	+357.25.693.035
Associate Analyst	
chrystalla.xenophontos@m	loodys.com

This report, exclusively provided to you by Moody's, presents a convenient summary of as reported, publicly available information. The information is not adjusted for Moody's analytic purposes. For Moody's Ratings, Opinion and Analytics on this company, please [Click here]. To access the latest Moody's Credit Opinion on this company, please [Click here].

Housing Bank for Trade and Finance (The)

Amman, Jordan

Company Overview

Housing Bank for Trade and Finance (HBTF) is a Jordan-based commercial bank. Through its network of branches and subsidiaries in Jordan and abroad, it provides retail, corporate and institutional banking services to individuals, corporations, government agencies and international financial institutions.

As of 31 December 2014, HBTF was the second-largest bank in Jordan in terms of total assets, with a market share of 15.5%. As of that date, the bank reported unconsolidated assets of JOD7.6 billion (USD10.7 billion).

HBTF was incorporated in 1973 as a public shareholding limited company, mainly to provide housing finance. In 1997, the bank diversified its product portfolio to become a full-service commercial bank. Its shares are listed on the Amman Stock Exchange. As of 31 March 2015, the largest shareholder of HBTF was Qatar National Bank, which owned 34.5% of its total share capital.

Note: Currency converted using exchange rate of JOD–USD1.40651, as of 31 December 2014 Source: Company Reports (annual report Dec 2014, investor presentation Mar 2015), Company data, Moody's research, <u>www.oanda.com</u>

A/ CI

o/ CI

Financial Highlights (as Reported)

Note: The financials presented below are those reported by the entity and are not adjusted for Moody's analytic purposes. For Moody's generated ratios on Housing Bank for Trade and Finance (The), please see <<u>Housing Bank</u> for Trade and Finance (The) page on moodys.com>.

EXHIBIT 1

Latest Full-Year Results

Housing Bank for Trade and Finance (The)

(in JOD Million)	31-Dec-14	31-Dec-13	31-Dec-12	% Change 14/13	% Change 13/12
JOD/USD, Period end	1.40651	1.40788	1.40944	-	-
Total Assets	7,595	7,227	7,092	5.09	1.91
Total Shareholders' Equity	1,038	1,057	1,047	(1.77)	1.00
Shareholders' Equity excluding Minority Interest	985	972	951	1.34	2.21
Regulatory Capital	825	858	847	(3.81)	1.27
Capital Adequacy Ratio (%)	18.08	18.77	18.87	(69) bps	(10) bps
Net Income	124	107	104	15.89	2.33
Net Income Attributable to Equity Holders	120	100	94	20.50	6.08

Note: All data presented on a consolidated basis

Source: Company Reports (annual report Dec 2014, consolidated financial statements Dec 2013)

Business Activities

As a commercial bank, HBTF provides individuals, corporations and other financial institutions with retail, corporate and institutional banking services.

As of 31 December 2014, the bank operated through four business segments: Retail Banking, Corporate Banking, Corporate Finance and Treasury. In the financial year ended 31 December 2014 (2014), the largest contributor to the bank's gross income was the Treasury segment.

Retail Banking: This segment provides individuals and small businesses with various accounts, including deposit, current, savings, salaries, time deposit and *Mustaqbaly* accounts, as well as debit and credit cards, loans, consumer payment facilities, overdraft facilities and electronic banking services. As of 31 December 2014, it reported assets of JOD3.9 billion (USD5.5 billion), and accounted for 34.5%¹ of the bank's gross income in 2014.

Corporate Banking: This segment provides corporate and institutional customers with deposit accounts, project finance, syndicated loans and other financial services. As of 31 December 2014, it reported assets of JOD2.3 billion (USD3.2 billion), and accounted for 30.0% of the bank's gross income in 2014.

Corporate Finance: This segment provides structured loans and other services related to privatisations, initial public offerings, and mergers and acquisitions. As of 31 December 2014, it reported assets of JOD60.7 million (USD85.3 million), and accounted for 1.0% of the bank's gross income in 2014.

This publication does not announce a credit rating action. For any credit ratings referenced in this publication, please see the ratings tab on the issuer/entity page on www.moodys.com for the most updated credit rating action information and rating history.

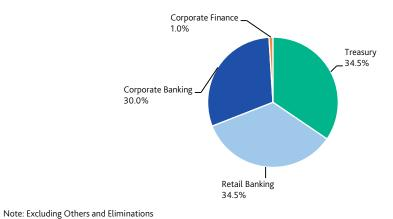
Throughout this section, such percentages are calculated excluding Others and Eliminations.

Treasury: This segment provides trading and treasury services, including spot foreign currency and precious metals trading, forward contracts trading, portfolio and futures management services, custody facilities, and brokerage services for various investment securities in local and major international financial markets. It also manages the bank's funds in money and capital markets. As of 31 December 2014, it reported assets of JOD4.2 billion (USD6.0 billion) and accounted for 34.5% of the bank's gross income in 2014.

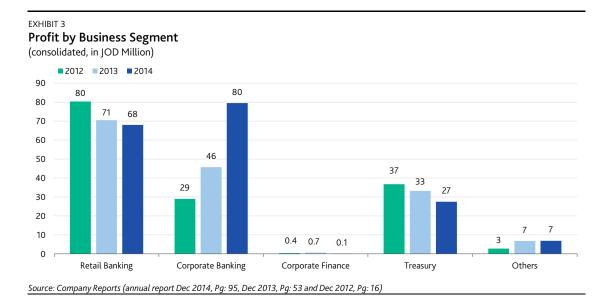
Note: Currency converted using exchange rate of JOD–USD1.40651, as of 31 Dec 2014 Source: Company Report (annual report Dec 2014), Company data, <u>www.oanda.com</u>

EXHIBIT 2 Business Segment

(% of Gross Income, consolidated, for 2014)



Source: Company Report (annual report Dec 2014, Pg: 95)



Distribution Capacity and Market Share

As of 31 March 2015, HBTF provided its services through a network of 124 branches and 212 ATMs in Jordan. Internationally, the bank operated through branches in Bahrain (one) and Palestine (13). Through its subsidiaries, it also operates in Algeria (six branches), Syria (30) and the UK (one). As of 31 March 2015, it had three representative offices – in Iraq, Libya and the UAE.

The bank also distributes its products through alternative distribution channels, including telephone, mobile and internet banking, and call centres.

The geographical breakdown of HBTF's gross income was as follows:

EXHIBIT 4 Housing Bank for Trade and Finance (The)

Gross Incom	Gross Income (%)		
2014	2013		
80.6	75.5		
19.4	24.5		
100.0	100.0		
	2014 80.6 19.4		

As of 31 December 2014, HBTF was the second-largest bank in Jordan in terms of total assets, with a market share of 15.5%. Its market shares in terms of total deposits, credit facilities and assets were as follows:

EXHIBIT 5 Market Shares – Housing Bank for Trade and Finance (The)

Market Share (%)	31-Mar-15	31-Dec-14	31-Dec-13
Total deposits	16.0	15.3	15.8
Total credit facilities	12.5	11.3	11.6
Total assets	15.2	15.5	14.8

Source: Company Reports (annual report Dec 2014, investor presentation Q1 Mar 2015), Company data

Ownership and Structure

As of 31 December 2014, HBTF reported 252 million ordinary shares outstanding. As of 31 March 2015, its largest shareholder was Qatar National Bank, which held 34.5% of its total share capital. HBTF's shares are listed on the Amman Stock Exchange (formerly part of the Amman Financial Market), which is regulated by the Jordan Securities Commission.

Source: Company Reports (annual report Dec 2014, investor presentation Q1 Mar 2015), www.jsc.gov.jo

Ownership Structure

As of 31 March 2015, HBTF's major shareholders were as follows:

EXHIBIT 6

Housing Bank for Trade and Finance (The)

Shareholder	% Held
Qatar National Bank	34.48
Kuwait Real Estate Investment Consortium	18.61
Libyan Foreign Bank	16.18
Social Security Corporation/Jordan	15.39

Source: Company Report (investor presentation Q1 Mar 2015)

Subsidiaries

As of 31 December 2014, HBTF's subsidiaries were as follows:

EXHIBIT 7 Housing Bank for Trade and Finance (The)

Subsidiary	Country	% Held
International Bank for Trade and Finance	Syria	49.1
The Housing Bank for Trade and Finance	Algeria	85.0
Bank of Jordan International	UK	75.0
International Financial Center Company	Jordan	77.5
Specialized Lease Finance Company	Jordan	100.0
Jordan Real Estate Investments Company	Jordan	100.0

Source: Company Report (annual report Dec 2014)

Company Management

Management Board Current Title Omar Zuheir Malhas HBTF: Chief Executive Officer	
HBTF: Chief Risk Officer	48
HBTF: Chief Financial Officer	51
	HBTF: Chief Executive Officer HBTF: Chief Operating Officer HBTF: Chief Risk Officer

As of 26 May 2015

Board of Directors	Affiliation	Age
Dr. Michel Issa Marto	HBTF: Chairman of the Board	74
SHK. Ali Jassim M. J. Al-Thani	HBTF: Vice Chairman of the Board	54
Abdulla Mubarak N. AlKhalifa	HBTF: Member of the Board (Representative of Qatar National Bank)	41
Yousef Mahmoud H. N. Al-Neama	HBTF: Member of the Board (Representative of Qatar National Bank)	50
Ali Rashid A.S. Al-Mohannadi	HBTF: Member of the Board (Representative of Qatar National Bank)	42

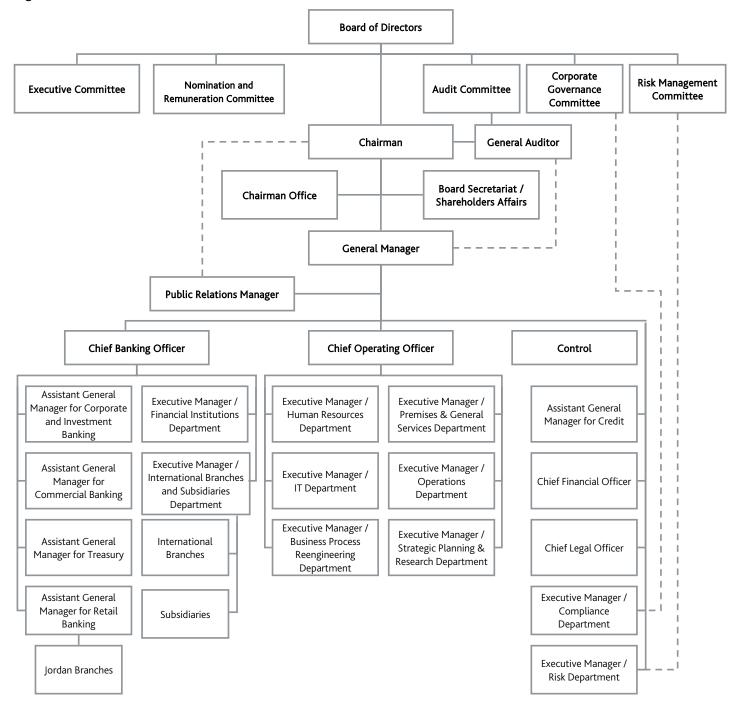
Board of Directors	Affiliation	Age
Ramzi T. A. Mari	HBTF: Member of the Board (Representative of Qatar National Bank)	49
Sami H. M. H. Al-Anbaee	HBTF: Member of the Board (Representative of Kuwait Real Estate Investment Consortium)	58
Humoud J. M. F. Alfalah	HBTF: Member of the Board (Representative of Kuwait Real Estate Investment Consortium)	53
Mohamed M.A. Ben Yousef	HBTF: Member of the Board (Representative of Libyan Foreign Bank)	54
Ismail Abdalla Ali Elmesallati	HBTF: Member of the Board (Representative of Libyan Foreign Bank)	59
Jehad Ali Ahmad Al Share	HBTF: Member of the Board (Representative of Social Security Corporation- Jordan)	57
Fadi Khalid Mufleh Al Alawneh	HBTF: Member of the Board (Representative of Social Security Corporation- Jordan)	39
Ahmed Said Mohammad Al Mahrezi	HBTF: Member of the Board (Representative of Ministry of Finance / Sultanate of Oman)	53

As of 26 May 2015

Source: Company Report (annual report Dec 2014), Company data

EXHIBIT 8

Organisational Structure as of 31 December 2014



Source: Company Report (annual report Dec 2014)

Company History

HBTF was incorporated in 1973 as a public shareholding limited company, mainly to provide housing finance. In 1997, the bank diversified its product and service portfolio to become a full-service commercial bank.

Source: Company data, Moody's research

Peer Group

- » Arab Bank PLC
- » Cairo Amman Bank

Related Websites and Information Sources

For additional information, please see:

- » the company's website: www.hbtf.com
- » the regulator's website: <u>www.cbj.gov.jo</u>
- » the stock exchange website: www.ase.com.jo

MOODY'S has provided links or references to third party World Wide Websites or URLs ("Links or References") solely for your convenience in locating related information and services. The websites reached through these Links or References have not necessarily been reviewed by MOODY'S, and are maintained by a third party over which MOODY'S exercises no control. Accordingly, MOODY'S expressly disclaims any responsibility or liability for the content, the accuracy of the information, and/or quality of products or services provided by or advertised on any third party web site accessed via a Link or Reference. Moreover, a Link or Reference does not imply an endorsement of any third party, any website, or the products or services provided by any third party.

Moody's Related Research

Credit Opinion:

» Housing Bank for Trade and Finance (The)

To access any of these reports, click on the entry above. Note that these references are current as of the date of publication of this report and that more recent reports may be available. All research may not be available to all clients.

Report Number: 183042

BANKING

Author Chrystalla Xenophontos Editor Jamila Al Ibrahim

Senior Production Associate Judy Torre

© 2015 Moody's Corporation, Moody's Investors Service, Inc., Moody's Analytics, Inc. and/or their licensors and affiliates (collectively, "MOODY'S"). All rights reserved.

CREDIT RATINGS ISSUED BY MOODY'S INVESTORS SERVICE, INC. AND ITS RATING AFFILIATES ("MIS") ARE MOODY'S CURRENT OPINIONS OF THE RELATIVE FUTURE CREDIT RISK OF ENTITIES, CREDIT COMMITMENTS, OR DEBT OR DEBT-LIKE SECURITIES, AND CREDIT RATINGS AND RESEARCH PUBLICATIONS PUBLISHED BY MOODY'S ("MOODY'S PUBLICATIONS") MAY INCLUDE MOODY'S CURRENT OPINIONS OF THE RELATIVE FUTURE CREDIT RISK OF ENTITIES, CREDIT COMMITMENTS, OR DEBT OR DEBT-LIKE SECURITIES. MOODY'S DEFINES CREDIT RISK AS THE RISK THAT AN ENTITY MAY NOT MEET ITS CONTRACTUAL, FINANCIAL OBLIGATIONS AS THEY COME DUE AND ANY ESTIMATED FINANCIAL LOSS IN THE EVENT OF DEFAULT. CREDIT RATINGS DO NOT ADDRESS ANY OTHER RISK, INCLUDING BUT NOT LIMITED TO: LIQUIDITY RISK, MARKET VALUE RISK, OR PRICE VOLATILITY. CREDIT RATINGS AND MOODY'S OPINIONS INCLUDED IN MOODY'S PUBLICATIONS ARE NOT STATEMENTS OF CURRENT OR HISTORICAL FACT. MOODY'S PUBLICATIONS MAY ALSO INCLUDE QUANTITATIVE MODEL-BASED ESTIMATES OF CREDIT RISK AND RELATED OPINIONS OR COMMENTARY PUBLISHED BY MOODY'S ANALYTICS, INC. CREDIT RATINGS AND MOODY'S PUBLICATIONS DO NOT CONSTITUTE OR PROVIDE INVESTMENT OR FINANCIAL ADVICE, AND CREDIT RATINGS AND MOODY'S PUBLICATIONS ARE NOT AND DO NOT PROVIDE RECOMMENDATIONS TO PURCHASE, SELL, OR HOLD PARTICULAR SECURITIES. NEITHER CREDIT RATINGS NOR MOODY'S PUBLICATIONS ARE NOT AND DO NOT PROVIDE RECOMMENDATIONS TO PURCHASE, SELL, OR HOLD PARTICULAR SECURITIES. NEITHER CREDIT RATINGS NOR MOODY'S PUBLICATIONS ARE NOT AND DO NOT PROVIDE RECOMMENDATIONS TO PURCHASE, SELL, OR HOLD PARTICULAR SECURITIES. NEITHER CREDIT RATINGS NOR MOODY'S PUBLICATIONS WITH THE EXPECTATION AND INVESTMENT FOR ANY PARTICULAR INVESTOR. MOODY'S ISSUES ITS CREDIT RATINGS AND PUBLISHES MOODY'S PUBLICATIONS WITH THE EXPECTATION AND UNDERSTANDING THAT EACH INVESTOR WILL, WITH DUE CARE, MAKE ITS OWN STUDY AND EVALUATION OF EACH SECURITY THAT IS UNDER CONSIDERATION FOR PURCHASE, HOLDING, OR SALE.

MOODY'S CREDIT RATINGS AND MOODY'S PUBLICATIONS ARE NOT INTENDED FOR USE BY RETAIL INVESTORS AND IT WOULD BE RECKLESS FOR RETAIL INVESTORS TO CONSIDER MOODY'S CREDIT RATINGS OR MOODY'S PUBLICATIONS IN MAKING ANY INVESTMENT DECISION. IF IN DOUBT YOU SHOULD CONTACT YOUR FINANCIAL OR OTHER PROFESSIONAL ADVISER.

ALL INFORMATION CONTAINED HEREIN IS PROTECTED BY LAW, INCLUDING BUT NOT LIMITED TO, COPYRIGHT LAW, AND NONE OF SUCH INFORMATION MAY BE COPIED OR OTHERWISE REPRODUCED, REPACKAGED, FURTHER TRANSMITTED, TRANSFERRED, DISSEMINATED, REDISTRIBUTED OR RESOLD, OR STORED FOR SUBSEQUENT USE FOR ANY SUCH PURPOSE, IN WHOLE OR IN PART, IN ANY FORM OR MANNER OR BY ANY MEANS WHATSOEVER, BY ANY PERSON WITHOUT MOODY'S PRIOR WRITTEN CONSENT.

All information contained herein is obtained by MOODY'S from sources believed by it to be accurate and reliable. Because of the possibility of human or mechanical error as well as other factors, however, all information contained herein is provided "AS IS" without warranty of any kind. MOODY'S adopts all necessary measures so that the information it uses in assigning a credit rating is of sufficient quality and from sources MOODY'S considers to be reliable including, when appropriate, independent third-party sources. However, MOODY'S is not an auditor and cannot in every instance independently verify or validate information received in the rating process or in preparing the Moody's Publications.

To the extent permitted by law, MOODY'S and its directors, officers, employees, agents, representatives, licensors and suppliers disclaim liability to any person or entity for any indirect, special, consequential, or incidental losses or damages whatsoever arising from or in connection with the information contained herein or the use of or inability to use any such information, even if MOODY'S or any of its directors, officers, employees, agents, representatives, licensors or suppliers is advised in advance of the possibility of such losses or damages, including but not limited to: (a) any loss of present or prospective profits or (b) any loss or damage arising where the relevant financial instrument is not the subject of a particular credit rating assigned by MOODY'S.

To the extent permitted by law, MOODY'S and its directors, officers, employees, agents, representatives, licensors and suppliers disclaim liability for any direct or compensatory losses or damages caused to any person or entity, including but not limited to by any negligence (but excluding fraud, willful misconduct or any other type of liability that, for the avoidance of doubt, by law cannot be excluded) on the part of, or any contingency within or beyond the control of, MOODY'S or any of its directors, officers, employees, agents, representatives, licensors or suppliers, arising from or in connection with the information contained herein or the use of or inability to use any such information.

NO WARRANTY, EXPRESS OR IMPLIED, AS TO THE ACCURACY, TIMELINESS, COMPLETENESS, MERCHANTABILITY OR FITNESS FOR ANY PARTICULAR PURPOSE OF ANY SUCH RATING OR OTHER OPINION OR INFORMATION IS GIVEN OR MADE BY MOODY'S IN ANY FORM OR MANNER WHATSOEVER.

Moody's Investors Service, Inc., a wholly-owned credit rating agency subsidiary of Moody's Corporation ("MCO"), hereby discloses that most issuers of debt securities (including corporate and municipal bonds, debentures, notes and commercial paper) and preferred stock rated by Moody's Investors Service, Inc., have, prior to assignment of any rating, agreed to pay to Moody's Investors Service, Inc., for appraisal and rating services rendered by it fees ranging from \$1,500 to approximately \$2,500,000. MCO and MIS also maintain policies and procedures to address the independence of MIS's ratings and rating processes. Information regarding certain affiliations that may exist between directors of MCO and rated entities, and between entities who hold rating service to the SEC an ownership interest in MCO of more than 5%, is posted annually at www.moodys.com under the heading "Investor Relations — Corporate Governance — Director and Shareholder Affiliation Policy."

For Australia only: Any publication into Australia of this document is pursuant to the Australian Financial Services License of MOODY'S affiliate, Moody's Investors Service Pty Limited ABN 61 003 399 657AFSL 336969 and/or Moody's Analytics Australia Pty Ltd ABN 94 105 136 972 AFSL 383569 (as applicable). This document is intended to be provided only to "wholesale clients" within the meaning of section 761G of the Corporations Act 2001. By continuing to access this document from within Australia, you represent to MOODY'S that you are, or are accessing the document as a representative of, a "wholesale client" and that neither you nor the entity you represent will directly or indirectly disseminate this document or its contents to "retail clients" within the meaning of section 761G of the Corporations Act 2001. MOODY'S credit rating is an opinion as to the creditworthiness of a debt obligation of the issuer, not on the equity securities of the issuer or any form of security that is available to retail clients. It would be dangerous for "retail clients" to make any investment decision based on MOODY'S credit rating. If in doubt you should contact your financial or other professional adviser.

For Japan only: Moody's Japan K.K. ("MJKK") is a wholly-owned credit rating agency subsidiary of Moody's Group Japan G.K., which is wholly-owned by Moody's Overseas Holdings Inc., a wholly-owned subsidiary of MCO. Moody's SF Japan K.K. ("MSFJ") is a wholly-owned credit rating agency subsidiary of MJKK. MSFJ is not a Nationally Recognized Statistical Rating Organization ("NRSRO"). Therefore, credit ratings assigned by MSFJ are Non-NRSRO Credit Ratings. Non-NRSRO Credit Ratings are assigned by an entity that is not a NRSRO and, consequently, the rated obligation will not qualify for certain types of treatment under U.S. laws. MJKK and MSFJ are credit rating agencies registered with the Japan Financial Services Agency and their registration numbers are FSA Commissioner (Ratings) No. 2 and 3 respectively.

MJKK or MSFJ (as applicable) hereby disclose that most issuers of debt securities (including corporate and municipal bonds, debentures, notes and commercial paper) and preferred stock rated by MJKK or MSFJ (as applicable) have, prior to assignment of any rating, agreed to pay to MJKK or MSFJ (as applicable) for appraisal and rating services rendered by it fees ranging from JPY200,000 to approximately JPY350,000,000.

MJKK and MSFJ also maintain policies and procedures to address Japanese regulatory requirements.

